

U.S Department of Housing and Urban Development

Office of Housing and

Office of Public and Indian Housing

RestoreREBUILD

November 2024

Table of Contents

Introduction: Why Restore-Rebuild?	3
What is Faircloth Authority?	3
Overview of the Restore-Rebuild Concept	3
Who should use this guide?	3
<u>Understanding Restore-Rebuild Developments</u>	4
What is a Mixed-Finance Development?	4
Key Steps in Restore-Rebuild Developments	5
HUD Offices Involved in a Restore-Rebuild Development	5
New Development vs Existing Housing	7
PHA Partnerships	7
Restore-Rebuild Process: Pre-Development	8
Request a Notice of Anticipated RAD Rents (NARR)	8
Augmenting Restore-Rebuild Rents	9
Request a Preliminary Proposal Dall	13
Submit Mixed-Finance Development Proposal	13
Receive Mixed-Finance Approval	14
Receive RAD Conversion Conditional Approval (RCCA)	15
Restore-Rebuild Process: Construction	16
Mixed-Finance Construction Closing	16
Request Date of Full Availability (DOFA)	16
Submit Construction Completion Update	16
Restore-Rebuild Process: Conversion	17
Office of Recapitalization Issues CHAP & RCC	17
Submit Streamlined Financing Plan	17
Complete RAD closing	18
Other Important Considerations	19
Funding in Conversion Year	19
Resident Engagement	20
Who to Contact for More Information	22
Who to Contact for More Information	22
<u>Exhibits</u>	23
Exhibit A: Restore-Rebuild Development Process Diagram	24

Exhibit B: Dual Submission Restore-Rebuild Process Diagram	26
Exhibit C: Restore-Rebuild Rent Augmentation Example	28
Exhibit D: Sample Notice of Anticipated RAD Rents (NARR)	30
Exhibit E: Sample RAD Conversion Conditional Approval	35
Exhibit F: MFDP when RAD Conversion is Contemplated	39

Introduction: Why Restore-Rebuild?

Our nation's severe shortage of affordable housing leaves far too many households paying more than 30% of their income to afford a place to call home. Every year, we lose affordable rental units to demolition, deterioration of aging properties, expiring affordability restrictions, and rent increases in local markets. HUD is committed to deploying all tools available to not only improve the quality of existing affordable housing, but also build new affordable homes.

To further this goal, HUD developed Restore-Rebuild. Restore-Rebuild helps expand our nation's supply of affordable housing by enabling public housing authorities to build new affordable homes with an upfront guarantee of ongoing rental assistance.

What is Restore-Rebuild?

The process by which PHAs develop additional Public Housing units up to their Faircloth Limit with conditional pre-approval to convert these units to a long-term Section 8 contract through RAD following completion of construction, rehabilitation, or acquisition under the Public Housing development process (described at 24 CFR Part 905, Subpart F).

Restore-Rebuild combines and streamlines the existing mixed-finance development process with a RAD transaction to enable PHAs to build new deeply affordable rental housing more easily.

Restore-Rebuild allows Public Housing Authorities (PHAs) to <u>restore</u> rental assistance subsidies that were lost as public housing was demolished or sold over the years and to use the assurance of long-term subsidy contracts to finance and **rebuild** new, deeply affordable homes.

PHAs can build new units up to their existing Public Housing "Faircloth authority."

Restore-Rebuild used to be known as "Faircloth-to-RAD." HUD chose to rename it after overwhelming interest from PHAs across the country demonstrated the program to be a viable tool for new development and worthy of a name more accessible to wider audiences.

What is Faircloth Authority?

Faircloth authority is a cap that Congress established in 1998 on the number of Public Housing units the Federal government would subsidize with operating and capital funding.

Section 9(g)(3) of the Housing Act of 1937 (known as the "Faircloth Amendment") states that HUD cannot fund the construction or operation of new Public Housing units with capital or operating funds if the construction of those units would result in a net increase in the number of units the PHA owned, assisted, or operated as of October 1st, 1999.

Today, many PHAs operate fewer units than they did in 1999. The difference between the number of Public Housing units a PHA currently operates and the 1999 limit is often referred to as a PHA's "Faircloth authority," and it represents the number

How Many Restore-Rebuild units could I build?

To see your housing authority's available Faircloth authority, visit the webpage for the Office of Capital Improvements and download the Excel workbook titled "National List of Maximum Number of Units Eligible for Capital Funding and Operating Subsidy by PHA."

PHAs with questions on their calculated Faircloth authority may contact PIHOCI@hud.gov.

PHAs may also transfer their Faircloth authority as part of a PHA transfer or consolidation in accordance with Notice PIH 2014-24 which involves the transfer of all Public Housing assets and liabilities (in addition to the Faircloth limit).

of potential new units that could be built that would be eligible for new capital and operating funds.

Nationwide, as of 2024, nearly 260,000 units could be developed under existing Faircloth authority, provided the PHAs can finance the acquisition or initial construction. Restore-Rebuild helps PHAs address this financing need.

In a Restore-Rebuild development, PHAs develop Public Housing units using HUD's mixed-finance or traditional PHA-owned public housing development programs with pre-approval to convert the property to a long-term Section 8 contract via RAD following acquisition or rehabilitation/construction. With early-stage RAD conversion approval, lenders and investors can underwrite these projects with the certainty and familiarity of a Section 8 contract.

Overview of the Restore-Rebuild Development Concept



Restore-Rebuild merges the mixed-finance development process with a streamlined RAD conversion process to eliminate duplicative steps and to maximize predictability.

Who should use this guide?

This guide is written for PHAs who have interest in the following:

 Using the Office of Public Housing Investments (OPHI) mixed-finance program—administered by the Office of Urban Revitalization (OUR)—to add new Public Housing units from their available Faircloth authority; and

Converting the assistance from Public Housing to Section 8 through the Rental Assistance
Demonstration (RAD) program once the new units have been entered into the PIH Information
Center (PIC).

In this guide, you will find the following information and resources to better understand the Restore-Rebuild process and whether it is right for your community:

- The amount of "Faircloth authority" units available to each PHA.
- Guidance on how to implement Restore-Rebuild developments, including the sequence of RAD and mixed-finance development processes.
- A description of the specific items HUD's Office of Recapitalization (Recap) will need to review before construction/acquisition to ensure the project will satisfy RAD requirements when construction/acquisition is complete.
- Links to more detailed information on both the mixed-finance and RAD programs.
- The template that HUD will use to provide the anticipated RAD rents for new projects.
- The template that HUD will use to provide a pre-construction conditional approval of the RAD conversion simultaneous with the mixed-finance development approval.

With these materials, any PHA with available Faircloth authority can devise plans to create new deeply affordable housing.

Understanding Restore-Rebuild Developments

What is a Mixed-Finance Development?

As stated above, Restore-Rebuild developments combine the mixed-finance development and RAD conversion processes. It is therefore important to understand what constitutes mixed-finance development. Mixed-finance development occurs when a PHA is developing or modernizing Public Housing units and the units are owned in whole or in part by an entity other than the PHA. Where the construction, acquisition, or rehab of a project is done in partnership with a PHA instrumentality or PHA affiliate, the proposed ownership structure automatically designates the project as a mixedfinance development. If it is anticipated the project will convert under RAD after the new construction, acquisition, or rehab, then it is considered a Restore-Rebuild development and falls under the processes described in this guide. The use of Low-Income Housing Tax Credits (LIHTC), while common, is not a requirement of

What constitutes a mixed-finance development?

Mixed-finance development refers to the development (through new construction or acquisition, with or without rehabilitation), where the Public Housing units are owned in whole or in part by an entity other than a PHA. If the Public Housing units being developed are 100 percent owned by the PHA, the project is not a mixed-finance project and are subject to the requirements of another public housing development method (i.e., conventional development).

When using Faircloth authority to develop or rehab units, a PHA can create a single asset entity for the purpose developing and owning a mixed-finance development.

See <u>24 CFR § 905.604</u> and <u>HUD.gov/mixedfinance</u> for more detail on mixed-finance development.

the mixed-finance development or Restore-Rebuild process.

Throughout this guide, HUD uses the phrase "construction" to refer to new construction or acquisition transactions with rehabilitation work where the units are developed under the mixed-finance program requirements.

For new construction and/or acquisitions with rehabilitation, there are three phases in the process of developing and converting these units: (1) Pre-Development (or Pre-Acquisition); (2) Construction (or Rehab); and (3) Conversion.

Key Steps in Restore-Rebuild Developments

Figure 1 below outlines the key steps in any Restore-Rebuild development. Exhibit A at the end of this guide provides a diagram of these steps indicating the responsibilities of HUD and the PHA in the process.

Figure 1 – Key Steps in Restore-Rebuild Development Process



In some cases, a PHA may be pursuing a Restore-Rebuild development as well as a RAD conversion of existing Public Housing units as part of a single transaction. In those instances, a PHA should reach out to the Office of Recapitalization (RAD@hud.gov) to inquire about a dual submission process. Exhibit B found at the end of this guide describes the process for "dual submissions."

HUD Offices Involved in a Restore-Rebuild Development

Several offices within HUD will be involved in any Restore-Rebuild development. Figure 1 below summarizes the responsibilities of each of the HUD offices involved.

Figure 2 – HUD Offices Involved in Restore-Rebuild Developments.

Office of Recapitalization (Recap), Multifamily Housing

- Receives PHA request for and issues Notice of Anticipated RAD Rents (NARR) on behalf of Office of Urban Revitalization
- Issues RAD Conversion Conditional Approval (RCCA)
- Issues Committment to enter Housing Assistance Payment Contract (CHAP)
- Reviews RAD conversion components.
- Issues RAD Conversion Committment (RCC)
- Approves RAD Closing

Office of Urban Revitalization

- Conducts early architectural review and confirms compliance with UFAS requirements
- Accepts, reviews, and approves the Mixed-Finance Development Proposal

Public Housing Field Office

- Reviews RAD eligibility at time of NARR processing
- Conducts Site and Neighborhood Standards Review
- Approves Environmental Review
- Approves Actual Date of Full Availability (DOFA)

HUD Office of General Counsel

- Mixed-finance evidentiary review prior to Mixed-Finance Development Approval
- Reviews RAD closing documents

New Development vs. Existing Housing

It is possible to use Restore-Rebuild for new construction as well as acquisition of an existing property. The processes are generally similar, but there are some key details to be aware of.

First, tenant engagement and notification is different for an existing occupied building compared to new construction. See the "Resident Engagement Requirements in a Restore-Rebuild Development" section at the end of this guide for more details.

Second, PHAs should be aware that all properties going through the mixed-finance development process must meet all mixed-finace requirements found in 24 CFR § 905.604, including those related to accessibility of units (24 CFR 905.312 and 905.604(g)). See the "Aligning Your Proposal with Mixed-Finance Requirements" section for more information on accessibility requirements.

Third, to the best of its ability, the PHA should determine whether the current residents of an existing property would qualify for public housing. If the residents of the units to be brought online are not income eligible, these units can still be built and converted to project-based Section 8, but no HAP will be paid to these units unless the household becomes income-eligible, or upon unit turnover a qualified household must move into the unit.

PHA Partnerships

PHAs may partner with one another to combine resources for Restore-Rebuild projects. These partherships allow PHAs added flexibility with regard to the use of available Faircloth authority and HAP reserves for rent augmentation where two PHAs share overlapping jursidictions. For example, one agency may have availabe units under their Faircloth authority, and at converson the other agency may serve as the contract administrator and use HAP reserves for rent augmentation.

Restore-Rebuild Process: Pre-Development

Pre-Development Request Notice of Anticipated RAD Rents (NARR) via the RAD Resource Desk Submit Mixed Finance Development Proposal (MFDP) and limited RAD Financing Plan documents Receive MFDP Approval from Office of Urban Revitalization Receive RAD
Conversion
Conditional
Approval
(RCCA) from
Recap

Request a Notice of Anticipated RAD Rents

The Restore-Rebuild development process begins with a PHA's request for the Notice of Anticipated RAD Rents (NARR), which provides the PHA the RAD rents the property can expect post-conversion. It

also indicates to the Office of Recapitalization and the Office of Urban Revitalization the PHA's interest in developing and converting units from its available Faircloth authority. The NARR request is made through the RAD Resource Desk (www.radresource.net) by starting a new "Action" and selecting the "Faircloth Conversion Reservation" option. The PHA will be prompted to provide project-specific information needed to calculate the estimated RAD rents for the transaction.

When the NARR is issued, the PHA has reserved conversion authority under RAD so that when a project achieves the Actual Date of Full Availability (DOFA)¹, the PHA can be assured that there is availability under the statutory cap of Public Housing units that can be converted under RAD (currently set at

Information Needed to Calculate your Notice of Anticipated RAD Rents (NARR)

In the RAD Resource Desk, you will also be asked to complete an Excel workbook titled "Property Expense Level Estimator" which will ask for inputs on your proposed project including:

- Size of Project (# of units)
- Age of Property
- Unit Sizes (Bedroom Mix)
- Building Type
- Occupancy Type
- Location
- Neighborhood Poverty Rate
- Percent of Households Assisted
- Geography

455,000 units). As long as a PHA has existing Faircloth authority, it can request a NARR and reserve conversion authority under RAD.

There is no binding commitment to pursue development with a NARR request, so PHAs should feel comfortable requesting a NARR early in the process to determine the feasibility of a potential project.

When requesting a NARR, PHAs are required to provide a comparable PIC Number from a property within their inventory for HUD to use in estimating future RAD potential rents. PHAs should be using properties that are comparable to the proposed development in the follow key areas:

- Tenant population served (families v. senior/disabled);
- Estimated tenant portion of rent (formula income);
- Real estate tax/PILOT treatment;

¹ The DOFA is the last day of the month in which substantially all (95% or more) of the units in a Public Housing project are available for occupancy. 24 CFR 905.108. The DOFA is important as it represents the date the PHA can enter the new units in the PIH Information Center (PIC) as Public Housing units and they become eligible to convert under RAD.

- Utility consumption and payment/allowance structure;
- Audit costs; and
- Add-ons;

PHAs that have no Public Housing properties in PIC or do not have a comparable project in their inventory may use the PIC Number of a Public Housing project in a neighboring PHA's inventory.

Please note that if the specific project characteristics or unit configuration used to calculate the RAD rents in the NARR change before the PHA submits its Mixed-Finance Development Proposal (MFDP), the PHA may need to provide updated information for HUD to calculate revised rents.

Augmenting Restore-Rebuild Rents

Sometimes, the proposed rents a PHA receives in the NARR will be insufficient to support development, and the agency may want to increase the contract rents at the property. PHAs have certain flexibilities under Section 1.6.B.5 and 1.7.A.5 of the RAD Notice to make modifications to the rents, including through rent bundling, using Moving to Work (MTW) Demonstration flexibility, and implementing up to a \$100 per unit per month increase to RAD rents for PBRA conversions located in an Opportunity Zone.²

As set forth in Section 1.6.B.5 of the RAD Notice, MTW agencies may use their MTW funding flexibility to set the initial contract rents higher than those provided in the NARR. Non-MTW agencies are permitted to augment their rents using HAP reserves, as set forth in Section VI of the RAD Supplemental Notice (H-2023-08/PIH-2023-19).

Rent Augmentation for MTW Agencies

As with any RAD conversion, MTW agencies may use

their MTW funds to set the initial contract rents higher than the calculated NARR rents. Agencies must use existing MTW funds, as allowed by the MTW Agreement or MTW Operations Notice, to supplement the NARR rents, and any use of MTW funds in setting higher contract rents shall be subject to subsidy layering review and MTW continued service requirements, as calculated using the MTW Baseline Methodology described in Notice PIH 2013-02, MTW Operations Notice, or successor notice.

When an agency augments the RAD rents, HUD will provide new, incremental voucher subsidy to the agency's voucher program which will be added to their HCV renewal baseline. The level of subsidy the agency is using to augment the RAD rents will be initially funded from available funds, but will need to be budgeted for in the agency's renewal funding cycles:

Restore-Rebuild or Project-Based Vouchers?

One of the advantages of Restore-Rebuild is that it allows a PHA to stretch their funding to produce a greater number of units than if the authority were to try and create new units solely by project basing existing vouchers.

Take the example illustrated in Exhibit C. Without Restore-Rebuild, the PHA would have to commit \$826 in HCV funding to bring a single Project-Based Voucher (PBV) unit online.

With Restore-Rebuild, the PHA only needs to commit \$388 in HCV funding to bring a new PBV unit online, since \$438 in new subsidy is provided by the Restore-Rebuild rents.

Consequently, for every \$826 in HCV funding the PHA would've committed to bring on 1 regular PBV unit, the PHA can bring on 2 Restore-Rebuild PBV units.

² See Section 1.7.A.5.e of the current RAD Notice for more details on Opportunity Zone rent increases for PBRA conversions under RAD.

- For agencies whose renewal funding is based on HAP expenses in the prior year (the expansion MTW agencies), PHAs will use voucher reserves or MTW funds to augment the rents. Once expended, as with any other eligible expenditure of reserves, those funds will be built into the agency's voucher renewal baseline for the following year.
- For agencies whose renewal funding is based on a formula in their MTW Agreement (the original 39 MTW agencies), agencies can use any MTW funds to augment the rents and will need to incorporate into their long-term budgeting of their annual MTW funding the level of subsidy the agency is using to augment the RAD rents. In other words, the rent augmentation portion is not built into the agency's voucher renewal baseline for the original 39 MTW agencies.

Augmenting Restore-Rebuild Rents for non-MTW Agencies

Non-MTW PHAs may use existing HAP reserve funds to augment the initial contract rents set forth in the NARR when certain criteria are met. A non-MTW Agency can augment Restore-Rebuild rents under either of the following two scenarios. Rent augmentation flexibilities for non-MTW agencies are set forth in Section 1.6.B.5f of the RAD Notice.

Scenario 1

- 1) The Restore-Rebuild project is in one of the following locations:
 - a. A Metropolitan Statistical Area, Micropolitan Statistical Area, or ZIP code where the rental vacancy rate is less than 4 percent; or
 - b. A ZIP code where 90 percent of the Small Area FMR is more than 110 percent of the metropolitan area FMR.

AND

2) The Restore-Rebuild units are made exclusively available to people who are eligible for supportive services or youth receiving HCV Family Unification Program assistance.

Scenario 2

- 1) The Restore-Rebuild project is in one of the following locations:
 - a. A Metropolitan Statistical Area, Micropolitan Statistical Area, or ZIP code where the rental vacancy rate is less than 4 percent; or
 - b. A ZIP code where 90 percent of the Small Area FMR is more than 110 percent of the metropolitan area FMR.

AND

- 2) The Restore-Rebuild units do not make up more than:
 - a. The greater of 25 units or 25% of the units in the project; or
 - b. The greater of 25 units or 40% of units in the project if it is in census tract where the poverty rate is no greater than 20%.

When submitting the NARR request, the Resource Desk will automatically check for eligibility to augment rents for the location criteria (1.a. and 1.b.) specified above based on 5-year American Community Survey rental vacancy data in HUD's Market-at-a-Glance report and FMR data, both of which are available on huduser.gov.

To find vacancy data for your MSA, visit the Market-at-a-Glance reports on https://www.huduser.gov/portal/ushmc/mag.html, select "MSA Reports" from the dropdown menu, and the MSA in which the project will be built. Each report includes a table on housing market conditions which includes the most recent rental vacancy rate for the MSA. HUD will accept any area which has documented an annual rental vacancy rate of less than 4% at least once in the past three years.

To compare the Small Area FMR (SAFMR) data to the metropolitan FMR data, you can use the published SAFMR published by HUD's Office of Policy Development and Research, <u>available here</u>.

If the property does not meet either of these criteria based on the data available on huduser.gov, PHAs can demonstrate that the property is in a low rental vacancy area by submitting to HUD an independently performed market study showing rental vacancy rates of less than 4% for the MSA or ZIP code. HUD will accept market study materials the PHA may have already obtained for the Mixed-Finance Development Proposal, or LIHTC or other financing applications for the proposed project.

If a PHA has a question on whether their documentation is sufficient, feel free to reach out to the Office of Recapitalization with any questions.

With respect to eligibility criteria 2 in scenario one, "persons eligible for supportive services" is to be defined by the PHA. As an example, the PHA's definition could include such services as: Meal services, housekeeping aid, personal assistance, transportation services, health-related services, case management, childcare, educational and employment services, job training, counseling, etc. Note that individuals do not have to be receiving services, they only need to be eligible for them.

Assuming a non-MTW PHA has met the qualifying conditions for a Restore-Rebuild rent augmentation, it can use Section 8 HAP reserve funds to increase the rents given in the NARR. Like expansion MTW agencies, reserve funds that are used for rent augmentation in the first full year after conversion are built into the agency's voucher renewal baseline for the second full year and each subsequent year after conversion.

Requesting Rent Augmentation

Any rent augmentation the PHA intends to make can be applied to the rents reflected in the NARR. When requesting the NARR, the anticipated RAD rents can be viewed through the RAD Resource Desk after Recap has received Capital and Operating Fund estimates from OUR.

If a PHA wishes to modify the rents with MTW funds or HAP reserves, it can request to do so by communicating to HUD how much additional funding per unit should be added to the rents up to initial contract rent setting limits (110% of FMR for PBV; and 120% of FMR for PBRA). Note that agencies using Small Area FMRs as their payment standard for their voucher program should use the Small Area FMR when determining the contract rent setting limit.

Alternatively, if the PHA already knows the rents needed for the project to be viable, the PHA can indicate the rents it needs up front when requesting the NARR, rather than waiting for Recap to provide the base NARR rents. In all cases, the augmented rent amounts will be recorded in the NARR with the portion covered by MTW funds or HAP reserves noted separately.

Receive Notice of Anticipated RAD Rents (NARR)

Once HUD has calculated the RAD rents (including any requested augmentation) and conversion authority is secured, HUD will issue a NARR to the PHA, which contains the future RAD rents at the property. The RAD rents listed in the NARR can be used by the PHA to underwrite the project and should be reflected in the PHA's Mixed-Finance Development Proposal (MFDP) that is submitted to the Office of Urban Revitalization (OUR). A PHA should receive a NARR prior to submitting a MFDP. PHAs must use the Contract Rents as shown in the NARR (including any amount used to augment the base NARR rents) to complete the required Mixed-Finance Development Proposal Calculator (Form HUD-50156) and proforma projections as part of the MFDP which is available on the Office of Urban Revitalization's website at www.hud.gov/mixedfinance.

Under RAD, a property receives an increase to the post-conversion RAD rents each year according to an Operating Cost Adjustment Factor (OCAF) published annually. For a Restore-Rebuild development where there may be many years before the issuance of the RAD CHAP and final RAD closing, the property's rents will receive OCAF adjustments for each year that passes; those increases will be applied to the rents in the NARR after construction is complete when the CHAP is issued. Recap will ensure that all applicable OCAF increases have been completed before the RAD closing.

Aligning Your Proposal with Mixed-Finance Requirements

During the pre-development phase for a Restore-Rebuild project, PHAs and development partners should consider Public Housing development requirements, including the regulations under 24 CFR § 905 which govern the Public Housing capital fund program as well as the Capital Fund guidebook.

Restore-Rebuild developments must propose units that can be constructed and operated as Public Housing units. PHAs may not propose to develop Restore-Rebuild units that are Single Room Occupancy (SRO). Additionally, PHAs should not propose the construction of high-rise³ elevator buildings that would house families with children unless they can demonstrate that there is no practical alternative to doing so, as required by the Housing Act and 24 CFR § 905.312(b)(5).

As with all new Public Housing developments, Restore-Rebuild proposals must meet accessibility requirements as described in 24 CFR § 905.312 and 24 CFR Part 8. For existing housing, if the project involves fewer than 15 units or the cost of alterations is less than 75% of the replacement cost of the completed facility and the recipient has not made 5% of its units in the development accessible to and usable by individuals with disabilities, then the requirements of 24 C.F.R. § 8.23(b) — Other Alterations apply. Under this section, alterations to dwelling units shall, to the maximum extent feasible, be made readily accessible to and usable by individuals with disabilities. If alterations to single elements or spaces of a dwelling unit, when considered together, amount to an alteration of a dwelling unit, the entire unit

³ High-Rise Building means a building that will be as tall or taller than the local code's definition of a high-rise. As context, the International Building Code, which many municipalities have adopted, defines a high-rise as a building with an occupied floor more than 75 feet above the lowest level of fire department vehicle access.

shall be made accessible. Alteration of an entire unit is considered to be when at least all of the following individual elements are replaced:

- renovation of whole kitchens, or at least replacement of kitchen cabinets; and
- renovation of the bathroom, if at least bathtub or shower is replaced or added, or a toilet and flooring is replaces; and
- replacement of entrance door jambs.

When the entire unit is not being altered, 100% of the single elements being altered must be made accessible until 5% of the units in the development are accessible. However, the Department strongly encourages a recipient to make 5% of the units in a development readily accessible to and usable by individuals with mobility disabilities, since that will avoid the necessity of making every element altered accessible, which often may result in having partially accessible units which may be of little or no value for persons with mobility impairments. It is also more likely that the cost of making 5% of the units accessible up front will be less than making each and every element altered accessible. Alterations must meet the applicable sections of the UFAS which govern alterations.

Development Proposals must also demonstrate that the ownership structure of the project will comply with RAD program ownership and control requirements outlined in Section 1.4.A.11 of the RAD Notice. Except where permitted to facilitate the use of tax credits, RAD requirements call for ownership or control of the project by a public or non-profit entity.

Request a Preliminary Proposal Call

When the PHA is close to submitting the MFDP, it should request a preliminary proposal call with both the Office of Urban Revitalization and the Office of Recapitalization. The preliminary proposal call is to discuss the following agenda items:

- Restore-Rebuild process
- Engaging the PIH field office for review and approval of site and neighborhood standards, environmental review; and review of preliminary architectural drawings
- Project timeline; including construction delivery and occupancy plans, specifically whether all
 units will be completed at once or whether units will be delivered for occupancy over time (e.g.,
 on a building-by-building basis)
- Permanent financing terms and the timing of the RAD conversion relative to construction completion and the take-out of the construction loan by permanent financing
- Funding during the year of RAD conversion (conversion occurs after the DOFA)

Submit Mixed-Finance Development Proposal

PHAs can submit the complete MFDP via email to OUR@hud.gov. PHAs will need to include a few additional pieces of information to support the Restore-Rebuild underwriting. See Exhibit F of this guide, titled 'MFDP Proposal when the Contemplating a RAD Conversion.' Specifically, the MFDP proposal must include the following items:

1) A Capital Needs Assessment (CNA) to support the Initial Deposit to Replacement Reserve (IDRR)/Annual Deposit to Replacement Reserve (ADRR). PHA's are encouraged to use HUD's CNA eTool for existing developments. If no CNA is submitted and the project entails new construction or the use of 9% LIHTC, the ADRR must be at least \$450 per unit per annum (PUPA).

- A legal opinion based on the state and local law where the project is located that supports a continuation of the Payment In Lieu of Taxes (PILOT) agreement after conversion to Section 8 under RAD.
- 3) An Environmental Review that includes the RAD conversion in the description of actions being taken. PHAs must receive an Authority to Use Grant Funds via their Part 58 responsible entity; HUD will only complete Part 50 reviews for Restore-Rebuild developments that intend to convert to PBRA at RAD conversion.
- 4) The PHA's Annual Plan/MTW Plan or Significant Amendment to the Annual Plan/MTW Plan must include a description of the RAD conversion. Similarly, if the PHA is an initial MTW agency, the PHA must provide a copy of the RAD amendment to Attachment A of the MTW Agreement.

All Restore-Rebuild development proposals will be subject to Subsidy Layering Review in accordance with "<u>Administrative Guidelines: Subsidy Layering Review for Project-Based Vouchers,</u>" 85 FR 12001; February 28, 2020 or successor notices and must therefore have firmly committed financing in place prior to issuance of HUD development proposal approval.

RAD Financing Plan Documents to Submit

Parallel to the submission of the MFDP, the PHA will upload specific RAD Financing Plan documents to the Resource Desk that are <u>not</u> covered within the MFDP, specifically the following items:

- 1) The Conversion Overview,
- 2) Selection of Program Platform: Project Based Vouchers or Project Based Rental Assistance
- 3) Certification of Board Approval of the RAD Conversion
- 4) Approved Significant Amendment to PHA Plan and, if applicable, the executed Attachment A of the MTW Agreement
- 5) Title Report
- 6) Development Team, which provides a description of the proposed RAD ownership structure

Since OUR is underwriting the project as Public Housing and because the conversion of assistance under RAD will not occur until construction (or rehab) completion, Recap will underwrite the RAD conversion as a no-debt conversion without any construction. Therefore, all development activity should be reflected in the MFDP sources and uses of funds, even if the expenditures may occur after the date of the RAD conversion.

The RAD Transaction Log is not required at this time because Recap expects that all costs known at this stage of the process will be reflected in the Mixed-Finance Development Proposal and the RAD "Sources and Uses" will reflect very minimal transaction costs, if any.

Receive Mixed-Finance Approval

When OUR has completed the review of the MFDP, the reviewer will present the project to a mixed-finance panel review internal to HUD and the PHA will be asked to submit evidentiary documents for HUD legal review in preparation of closing.

The mixed-finance evidentiary review includes, but is not limited to, the preparation and approval of the following documents:

- Mixed-Finance Amendment to the Annual Contributions Contract (ACC),
- Declaration of Restrictive Covenants (DORC), and

Regulatory & Operating Agreement (R&O).

The bulleted documents listed above are unique to Public Housing and will be terminated at the time of the RAD conversion (see templates referenced in Exhibit E of this document). As a result, these documents are expected to be effective for only a short time. Therefore, the PHA should draft and negotiate these documents with that limited lifespan in mind. OUR and the PHA should also inform the HUD Office of General Counsel team that the transaction will be converting to RAD once the units are entered into PIC so that the legal documents prepared at the time of the mixed-finance closing are reviewed with RAD in mind.

During the mixed-finance closing review, HUD may also ask to review, as applicable, the first mortgage and subordinate mortgage loan documents, the ownership entity partnership agreement/operating agreement, the ground lease, construction documents, the management agreement, the management plan, and all other documents for the real estate development transaction. To plan ahead for the eventual RAD Closing, PHAs are strongly encouraged to also submit versions of the following documents with the mixed-finance evidentiary documents as they will be amended (or applicable) when the RAD Closing is effective. The assigned HUD attorney will review these documents along with the standard mixed-finance evidentiary documents:

- PHA's Administrative Plan
- Copy of the Section 8 Tenant Lease, and applicable Lease Addendum(s)
- Public Housing Management Agreement (as amended, if there will be changes as a result of the RAD conversion)

Upon completion of HUD's legal review and acceptance of all evidentiary documents, OUR will issue a letter approving the PHA's MFDP. HUD will also confirm that the PHA has adequate reserve levels to support any proposed rent augmentation. The mixed-finance approval letter clears the project to proceed to closing.

6

Receive RAD Conversion Conditional Approval (RCCA)

Following OUR's issuance of the mixed-finance approval letter, Recap will issue a RAD Conversion Conditional Approval (RCCA), along with a draft RAD Conversion Commitment (RCC). The draft RCC will stipulate the conditions upon which the PHA is receiving conditional approval and outline the steps that need to be completed for the PHA to effectively convert through RAD.

Where a transaction involves existing housing that does not require significant rehab and there is no loss of certificate of occupancy, the PHA can proceed to RAD Conversion Closing immediately following mixed-finance approval.

Restore-Rebuild Process: Construction

Construction

Mixed-Finance Construction Closing & Construction Begins Request Date of Full Availability (DOFA) from PIH Field Office Submit Construction Completion Update; Begin Uploading RAD Closing Documents

Mixed-Finance Construction Closing and Beginning of Construction

Once the MFDP has been approved, the project can proceed to construction. After the PHA closes on the construction financing and begins construction or rehab activity, the PHA and HUD will not be in regular contact with HUD for several months while the construction is being completed.

Request Date of Full Availability (DOFA) from HUD PIH Field Office

The PHA is responsible for notifying Recap when construction of the units is nearing completion. The timing of such notification is at the PHA's discretion but should be at least 60 days before the Actual Date of Full Availability (DOFA) to minimize the length of time the project will be operated as Public Housing.

Once the PHA has obtained Certificates of Occupancy (or Temporary Certificates of Occupancy) for 95% of the units, the PIH Field Office can enter the actual DOFA date in PIC, officially designating the units as Public Housing. To request the Actual DOFA date be entered in PIC, the PHA must submit form HUD-52423 to the PIH representative in their local Field Office.

In cases where a property has certificate of occupancy at the time of mixed-finance approval and it was never lost (for example, during the acquisition of a project with no rehab), the DOFA will coincide with the mixed-finance development closing, enabling the project to proceed more quickly to the RAD closing. Contact the Office of Recapitalization (RAD@hud.gov) and the Office of Urban Revitalization (OUR@hud.gov) for further details.

Construction Completion Update

Once the PHA notifies the Office of Recap that the project is nearing DOFA in the previous step above, Recap will host a Construction Completion Call. The purpose of the Post Construction Call is to: (1) discuss next steps towards becoming Public Housing, (2) discuss exhibits required for the streamlined Financing Plan submission, and (3) discuss RAD closing requirements. To signify the end of construction, the PHA must submit the following documents to Recap:

- Construction Completion Update A document on the PHA's letterhead that contains the PHA's certification that the completed project is consistent with the terms specified in the RCCA. The PHA should include any work to be done after the date of the RAD conversion which was not reflected in the MFDP or subsequent OUR approvals. The PHA should also inform Recap of any financing liens to be created post-RAD conversion so that they may be reviewed, approved, and identified as HUD-approved liens in the Additional Provisions exhibit of the RCC. PHAs may not place additional liens on a RAD converted property without HUD approval and this pre-approval will ensure a smooth closing of any post-RAD financing liens.
- Attachments to the Construction Completion Update explains and documents material changes from the transaction structure as previously approved by Recap, if necessary.

Restore-Rebuild Process: Conversion

Conversion

Recap issues CHAP and RAD Conversion Commitment (RCC)

RAD Closing

Converting Units to Section 8 under the Rental Assistance Demonstration (RAD)

Once the DOFA date is entered in PIC and Recap has accepted the Construction Completion Update and other applicable documents, Recap will issue the Commitment to Enter into a Housing Assistance Payments Contract (CHAP). After CHAP issuance, the streamlined financing plan can be submitted to Recap for review. Following the approval of the streamlined financing plan, the RAD Conversion Commitment (RCC) will be issued. Note that a RAD Concept Call is not required for Restore-Rebuild conversions, as the Construction Completion Call ensures that the PHA has demonstrated sufficient plans to submit the streamlined financing plan.

2

Submit Streamlined Financing Plan

All limited RAD documents previously uploaded to the RAD Resource Desk simultaneous with the submission of the MFDP will be automatically uploaded to the Financing Plan grid. Now, the PHA must upload/update the following additional documents to the Financing Plan grid:

- Transaction Log: The Transaction Log will be pre-populated to reflect \$0 Sources and \$0 Uses as all sources and uses should have been approved and reflected in the Mixed-Finance Development Proposal. At the time of the Streamlined Financing Plan submission, the PHA will populate the Transaction Log with any changes to the sources and uses that are not reflected in prior OUR approvals and to reflect any transaction costs specifically related to the RAD conversion. If any public housing funds will be used to support the project operations in the year of conversion, they should be reflected in the RAD sources and uses at this time. The PHA must also enter pro forma data to confirm the 20-year viability of the project and finalize the rents. The pro-forma entries should include items such as updated rents to reflect any Operating Cost Adjustment Factor (OCAF) adjustments applied to the original NARR rents, the ADRR, utility allowances, monthly debt service at the property, etc.
- Real Estates Taxes: For real estate taxes, upload one of the following: 1. A legal opinion regarding the continuation of the PILOT following RAD conversion or 2. Evidence of real estate tax estimates if there is no PILOT
- Radon Report: The Radon Report must be consistent with the requirements of Section 9.6.3 of the MAP Guide. This is required for both PBV and PBRA conversions.
- **Environmental Review:** At the time of the Mixed-Finance Development Proposal, the Responsible Entity must have performed an environmental review under Part 58. The Part 58 must have stated that the RAD conversion is being contemplated.
 - For projects converting to PBV, the PHA must upload either (1) documentation that the RE has determined that under 24 CFR part 58 the project or activity is exempt under 24 CFR 58.34(a)(12) because the project or activity is categorially excluded, or (2) the Request for Release of Funds, HUD 7015.16.
 - For projects converting to PBRA, if a Part 50 review was not completed at the time of MFDP review, the PHA will have to re-use the reports submitted for the Part 58 review so that HUD can conduct a streamlined "tiered" review under Part 50. Tiered Reviews

can only be used for conversions that do not anticipate any reasonably foreseeable repairs or other physical activities beyond maintenance. The site-specific compliance review will be completed for the following:

- Historic Preservation [National Historic Preservation Act of 1966, particularly Section 106 & 110; 36 CFR Part 800];
- Coastal Barrier Resources Act [Coastal Barrier Resources Act, as amended by the Coastal Barrier Improvement Act of 1990 [16 USC 3501]];
- Flood Insurance and Floodplain Management [Flood Disaster Protection Act of 1973; National Flood
- Insurance Reform Act of 1994 [42 USC 4001-4128 and 42 USC 5154a]; Executive Order 11988, particularly section 2(a); 24 CFR Part 55]; and
- Contamination [24 CFR 50.3(i) (HUD Standard)]

HUD's site-specific form is located at https://www.hudexchange.info/resource/5799/site-specific-environmental-reviewform-for-part-50-rad-conversions/.

Once all applicable documents and updates identified above are complete and uploaded to the Resource Desk, Recap will review the submission to confirm that the transaction complies with RAD requirements. At this time, PHAs are strongly encouraged to begin preparing RAD closing documents to ensure a swift closing. A Closing Checklist detailing all of the required closing documents is available in the Document Library on the RAD Resource Desk. As noted above, many of these documents can be negotiated at the time of the mixed-finance closing if the PHA chooses.

Recap will assign a Closing Coordinator and HUD's Office of General Counsel will assign counsel to close the RAD conversion. The PHA may begin uploading the RAD closing documents to the RAD Resource Desk. Uploading documents as early as possible will allow Recap and HUD's Office of General Counsel staff, to begin reviewing the closing documents to prepare for RAD closing. This will minimize the length of time the project exists as Public Housing between construction completion and RAD closing when it converts to Section 8.

2 Complete RAD Closing

The RAD closing process for Restore-Rebuild developments is consistent with all other RAD conversions. PHAs should anticipate the RAD closing will take at least three weeks, which begins when the PHA uploads a complete closing package to the Resource Desk.

Permanent loan conversion could occur before, simultaneous with, or after the RAD conversion. Any lenders will need to subordinate their loans to the RAD Use Agreement, and HUD's Office of General Counsel will need to review the draft subordination agreement(s) associated with the loans, that would be signed at conversion to permanent financing.

In addition to the standard closing documents, the following documents will be required for closing a Restore-Rebuild development. These templates are available on the Resource Desk:

- Mixed-Finance Termination of Mixed-Finance Amendment to the ACC
- Mixed-Finance Release from Declaration of Restrictive Covenants
- Mixed-Finance Termination of Regulatory & Operating Agreement

The PHA does not have to wait until the units are entered into PIC and the CHAP/RCC has been issued to prepare the RAD closing documents in order to expedite the RAD closing process. The PHA may coordinate with the Recap office to request early assignment of a Closing Coordinator and HUD closing attorney prior to RCC issuance. The RAD closing occurs once HUD approves all closing documents. Prior to CHAP/RCC issuance, the PHA team should familiarize themselves with the following guidance documents available on the Resource Desk:

- Overview of the RAD Closing Process for PHAs
- RAD Closing Checklist & Overview PBRA⁴/PBV

Other Important Considerations

Funding in the Conversion Year

PHAs should become familiar with the anticipated timing of funding and subsidy that will be available for the project upon construction completion. Generally, a property will receive limited public housing funding (only operating funds, if any) in the year of conversion, and the development budget must show an adequate operating reserve to cover the cost of operations until at least the end of the year of conversion.

Specifically, the PHA may receive funding through the Public Housing Program's Operating Fund formula based on the level of Public Housing subsidy that it is eligible to receive under that formula. Regardless of the initial contract rent amount or Operating Cost Adjustment Factor, the Operating funds are the only subsidy the PHA will potentially receive for the balance of the calendar year until it begins receiving the HAP payments on January 1st following the RAD HAP effective date.

New Public Housing projects are funded in the following way:

- 1) PHAs must follow current Operating Fund processing guidance⁵ to initiate funding for new projects. Please note that each year the Operating Fund establishes a new project submission deadline, typically in the early summer of each year. Projects with actual DOFAs that fall after this date and/or that fail to provide the Operating Fund submissions by this date will not receive any Operating Funds in the year of conversion.
- 2) The Public Housing Capital Fund provides funding to PHAs each year based on Public Housing units in PIC on the Capital Fund certification date in the prior calendar year. As such, **PHAs do not receive any Capital Funds for new projects in the year that they come on-line in PIC**.

As with all RAD transactions, an Initial Year Funding Tool is required to be submitted as part of the Financing Plan; however for a Restore-Rebuild development, the Initial Year Funding Tool only establishes the Operating Funds (if any) that the PHA will receive in the year of conversion and note the

⁴ For PBRA conversions, HUD Asset Management requires that the property and owner information is entered into APPS and that the Management Certification is completed. Please refer to the Resource Desk "Submitting the Financing Plan" section of the Document Library to access '2530 Guidance for RAD Transactions' and '2530 MF Development Compliance and Credit Requirements' for more information.

⁵ See https://www.hud.gov/sites/dfiles/PIH/documents/Notice PIH 2024-25pdf.pdf for Calendar Year 2025 guidance.

terms set forth in the R&O agreement. The PHA should work with the PIH Field Office to determine what amount, if any, they will be receiving in the initial year of conversion.

As such, developers and PHAs should take Operating Fund timing considerations into account when considering the planned construction of the project and in creating their budget and initial operating reserves. PHAs and developer partners should anticipate significant operating reserves be established until the project is receiving normal Section 8 HAP subsidy, particularly if the permanent loan conversion requires stabilized occupancy for a period of time that would be impacted by the lack of both Capital and Operating Funds in the year of conversion.

Like all RAD transactions, PHAs can use Public Housing funds as a source in the conversion of Restore-Rebuild projects and may do so for the purpose of supplementing operating reserves in the year of conversion. As previously stated, the project will begin receiving Section 8 subsidy payments on January 1st following the HAP contract effective date. For example, if your project completes construction in July of 2025 and the RAD conversion closes in August of 2025, the PHA not expect to receive any public housing capital or operating funds before RAD conversion, and the PHA should not account for any new Section 8 subsidy until January 1, 2026.

For non-MTW agencies augmenting RAD rents, PHAs will need to commit the HAP reserves to augment the rents for 12 months when the HAP payments commence, in other words, from January 1^s to December 31st following the year of conversion. In the example above, the PHA would use HAP reserves starting January 2026 through December 2026. In 2027, the augmented amount will be included in the Section 8 renewal baseline.

Resident Engagement Requirements in a Restore-Rebuild Development

In addition to requirements for a PHA to include a Restore-Rebuild development in its Five-Year Plan, Annual PHA Plan, or MTW Plan, HUD requires the following engagement with residents of Restore-Rebuild project. When construction is complete, the PHA can choose whether to begin leasing the Restore-Rebuild units as Public Housing under Public Housing rules or to wait and lease only after RAD conversion, when the units are under the Section 8 program. If the units are delivered for occupancy over time (e.g., on a building-by-building basis) it may be appropriate for a single project to have multiple DOFA dates. In such cases, the RAD conversion can occur at the first DOFA date for the units associated with that DOFA. When subsequent DOFA dates are achieved, the RAD HAP contract and RAD Use Agreement can be amended to include additional units.

If units are leased as Public Housing, the PHA must consider the resident engagement requirements under the RAD Notice that are applicable when the residents begin occupancy relative to where the transaction is in the RAD conversion process. In a situation where residents move into the property **after** completion of construction and prior to the closing of the RAD conversion, the PHA must take the following steps prior to the execution of the lease:

- Inform the residents in writing of the pending RAD conversion through issuance of the <u>RAD</u> <u>Information Notice</u> (RIN) to inform residents of the PHA's intent to pursue a conversion and of the residents' rights under a conversion.
- Provide a written explanation of the leasing and occupancy changes that will occur soon after move-in resulting from the RAD conversion to Section 8. New Section 8 leases should be

- prepared with the tenants prior to RAD closing. The new leases would be signed and effective as of the HAP contract effective date.
- Meet with each resident household to discuss the conversion, explain any written materials, and provide the residents an opportunity to ask questions. The resident meeting can be conducted on an individual household basis or as part of move-in procedures.

PHAs should include documentation of the resident meetings and comments in the RAD Closing document submission.

Alternatively, if the proposed Restore-Rebuild development is for an existing, occupied building at the time the PHA submits a MFDP, then a modified version of the resident engagement processes (Section 1.8.A through 1.8.D in the RAD Notice) applies:

- Prior to submitting the MFDP, the PHA must issue a RAD Information Notice and General Information Notice, if applicable, and conduct two resident meetings, and prepare written responses to comments received from residents.
 - The RAD Information Notice, or RIN, informs residents of their rights, the nature of the project plans, whether any relocation is anticipated, description of resident meetings, and a means for contacting HUD.
 - The General Information Notice, or GIN, may be required in certain circumstances where the project plans will involve acquisition, rehab, or demolition, and provides a description of the project, activities planned, and relocation assistance that may be available.
- After submission of the MFDP and prior to mixed-finance closing, the PHA must conduct two additional meetings with residents.
- After mixed-finance approval and prior to RAD conversion, the PHA must conduct one additional meeting with residents.

As is consistent with all RAD conversions, tenant notification within the context of a Restore-Rebuild development should be robust and transparent. Given the intent for all of the tenants to be Section 8 tenants, every effort should be made by the PHA to inform the tenants of the conversion process and timing as the transaction comes online. Refer to Section 1.8 Resident Engagement of the RAD Notice for detailed information on resident notification and meeting requirements.

Who to Contact for More Information

- HUD's Office of Urban Revitalization: OUR@hud.gov
 - Contact for more information on mixed-finance development process
- HUD's Office of Recapitalization: <u>RAD@hud.gov</u>
 - Contact for more information on requesting your Notice of Anticipated RAD Rents, or the RAD conversion components of a Restore-Rebuild development.
- Restore-Rebuild Webpage
 - Resources and other guidance are posted on https://www.hud.gov/rad/restorerebuild
- Mixed-Finance Development
 - Forms, Tools, related Notices and other guidance on mixed-finance development program rules are posted on https://www.hud.gov/mixedfinance
- RAD Notices
 - The RAD Notice and Supplemental Notices are posted on <u>www.hud.gov/rad</u> and <u>www.radresource.net</u>
- Webinars
 - <u>Restore-Rebuild Development</u> (formerly known as Faircloth-to-RAD) September 20th,
 2023
 - Recording
 - Slides
 - Transcript

Exhibits

Exhibit A – Restore-Rebuild Development Process Diagram

Exhibit A

Faircloth to RAD Conversion Process

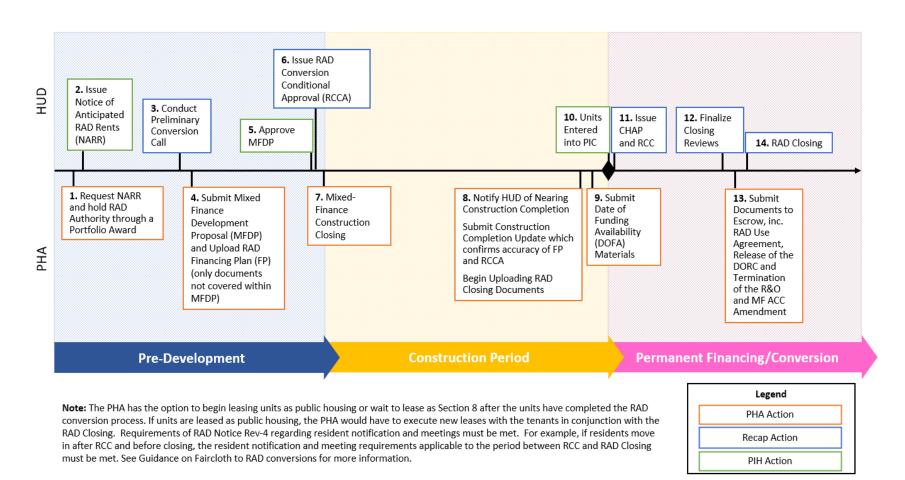


Exhibit B – Dual Submission Restore-Rebuild Development Process Diagram

Exhibit B

Faircloth to RAD Conversion Process – Dual RAD and F2R Submissions

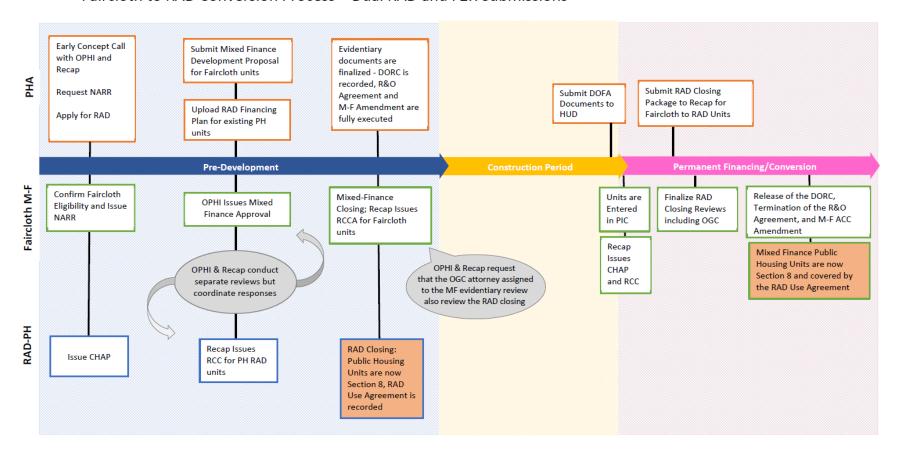


Exhibit C – Restore-Rebuild Rent Augmentation

Exhibit C

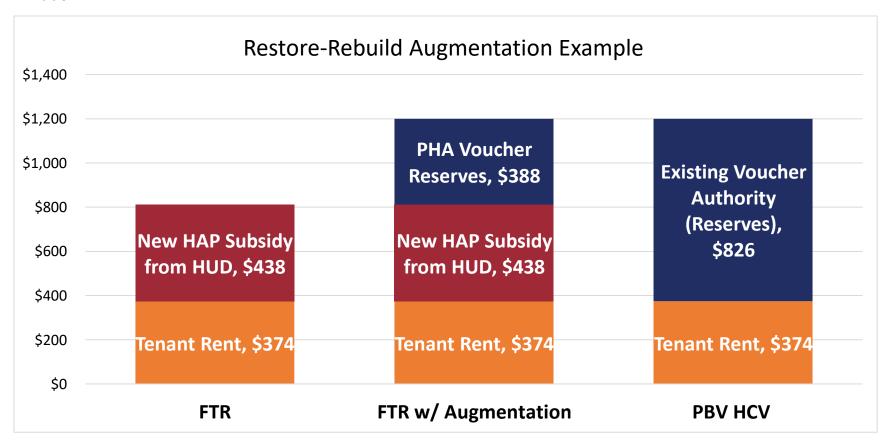


Exhibit D – Sample Notice of Anticipated RAD Rents (NARR)

[Date]

[Executive Director Name]
[Housing Authority Name]
[Housing Authority Address]
[Housing Authority City, State and Zip]

Re: Notice of Anticipated RAD Rents for [Proposed Project Name and Address] [Housing Authority Name] (PHA)

Dear [Executive Director]:

The Department has received your expression of interest in undertaking Public Housing development activities and then subsequently converting the Public Housing assistance under the Rental Assistance Demonstration (RAD) for [number] units at the above-named project.

Public Housing development activities are governed by the requirements set forth in 24 C.F.R. Part 905 Subpart F. For a project to be included within the Public Housing program, the following criteria must be met: 95% of the proposed Public Housing units must have a certificate of occupancy, the Department must issue a Public Housing Date of Full Availability (DOFA) applicable to the project (24 C.F.R. 905.108 and 905.600(c)(4), the Department must activate the Public Housing unit in the PIH Information Center (PIC) system, and the Department must confirm compliance with all applicable requirements of 24 C.F.R. Part 905 Subpart F. Once these criteria are met, the Public Housing assistance will be available to these units, which may then be converted through RAD.

Conversion of Public Housing assistance under RAD is governed by the Consolidated and Further Continuing Appropriations Act of 2012 (P.L. No. 112-55, approved November 18, 2011); as amended by the Consolidated Appropriations Act, 2014 (P.L. 113-76, approved January 17, 2014); the Consolidated and Further Continuing Appropriations Act, 2015 (P.L. 113-235, approved December 16, 2014); the Consolidated Appropriations Act, 2016 (P.L. 113-113, approved December 18, 2015); the Consolidated Appropriations Act, 2017 (P.L. 115-31, approved May 5, 2017); the Consolidated Appropriations Act, 2018 (P.L. 115-141), approved March 23, 2018); section 8 of the United States Housing Act of 1937 (Act), 42 U.S.C. 1437 et seq.; and the Department of Housing and Urban Development Act, 42 U.S.C. 3531 et seq (collectively, the "RAD Statute"). Conversion under RAD is further governed by the requirements contained in the Rental Assistance Demonstration – Final Implementation, Revision 4 Notice H-2019-09 PIH-2019-23 (HA) (the "RAD Notice").

Subject to the conditions enumerated in this letter, this letter serves to notify you that:

- The Department has received the submission of information sufficient to serve as the RAD Application for the above referenced project.
- The Department has confirmed eligibility for the conversion of assistance of ____ units to Section 8 assistance under RAD.

- The Department will issue a Commitment to Enter into a Housing Assistance Payments Contract (CHAP) for the above-referenced project when the project is eligible to be included within the Public Housing program pursuant to 24 C.F.R. Part 905 Subpart F.
- Based on the unit mix you have proposed, the RAD unit Contract Rents upon conversion of the above referenced project will be as set forth in the attached Exhibit A.

The foregoing notification is subject to the following conditions:

- Changes in the unit mix and characteristics of the building(s) to be developed may impact the
 anticipated RAD unit Contract Rents shown in Exhibit A. This notification will need to be
 amended and updated to be consistent with your Public Housing development proposal,
 submitted pursuant to 24 C.F.R. Part 905 Subpart F. To avoid delays, you must provide updated
 information to HUD if the unit mix and characteristics of the building(s) to be included in the
 Public Housing development proposal are modified.
- The units must be developed, fit for occupancy, and included within the Public Housing program pursuant to the requirements of 24 C.F.R. Part 905 prior to conversion.
- There must be no material change in the status of the Public Housing authority relative to the criteria set forth in Section 1.3.2 through Section 1.3.7 of the RAD Notice.
- When so instructed by the Department, the PHA must submit through the RAD Resource Desk
 all documents and certifications necessary to implement a RAD conversion as described in the
 RAD Notice and must meet the requirements contained in the RAD Notice. This notification shall
 be interpreted and implemented in accordance with all statutory requirements, and with all
 HUD requirements, including amendments or changes in HUD requirements, the RAD Notice,
 and all other applicable RAD guidance.
- [If they do not have a Portfolio Award because they don't have an active CHAP and can't find a partner PHA to reserve authority for them, insert the following special condition: The RAD statute limits the number of units that may be converted under RAD, and conversion authority may be secured through a Portfolio Award by following the procedures outlined in the RAD Notice. The PHA does not currently have a Portfolio Award reservation. As such, the ability to convert the units discussed in this notification is dependent on the availability of adequate authority for conversion when the project has been issued a DOFA, the Public Housing units are activated in PIC, and the Department has confirmed compliance with all applicable requirements of 24 C.F.R. Part 905 Subpart F.]
- [Insert here any additional conditions unique to this PHA which would normally be included in a CHAP for this PHA.]

As this represents a conditional notification by the Department, the Department reserves the right to revoke or amend this determination at any time prior to issuance of the CHAP if the Department, in its sole judgment, determines that any of the following conditions are present:

- The PHA or any of the units proposed for development and conversion are not eligible for such activities;
- The PHA could not develop the housing as Public Housing, convert the housing under RAD, or operate the housing under either Public Housing or Section 8 due to prior or ongoing litigation;
- The proposed project and conversion strategy is not or will not be financially feasible;
- The PHA cannot demonstrate to HUD's satisfaction that it is making adequate progress for development and conversion;
- The PHA fails to comply with applicable requirements or deadlines;

- The PHA fails to cooperate with the Department's requests;
- There is any violation of program rules, including fraud;
- The PHA fails to discuss the development plans as a significant action in the PHA's Five-Year Plan, Annual Plan, MTW Plan, or CFP 5-Year Action Plan, as applicable, or fails to submit an approved significant amendment of such documents to HUD; or
- The terms of the development or conversion activities would be inconsistent with fair housing and civil rights laws or a fair housing or civil rights court order, settlement agreement, or voluntary compliance agreement.

The Department will request periodic discussions with the PHA to assess whether the PHA is making adequate progress on the development of the Public Housing units and on planning for a RAD conversion. To ensure PHAs are making consistent progress, within one year of the date of this letter, the PHA must submit a development plan to the Office of Public Housing Investments. The PHA may submit a request for an extension through a project-specific due date, which request must be adequately justified. Approval of any request for an extension is at HUD's sole discretion. If the Department, in its sole judgment, determines that the PHA has failed to make adequate progress and the Department declines to extend the deadline for submission of a development plan, this notification will be revoked.

If you have any questions or concerns regarding the Public Housing development process, please contact your Office of Public Housing Investments Grant Manager. For questions or concerns regarding the anticipated RAD conversion process, please contact the Office of Recapitalization by accessing the RAD Resource Desk at www.radresource.net and selecting the option "Contact RAD."

Sincerely,

Belinda L. Bly Director, Urban Revitalization Division Office of Public Housing Investments

EXHIBIT A

Contract Rents Subsequent to a Rental Assistance Demonstration Conversion

The Contract Rents set forth below for the subject proposed Public Housing project are based on Fiscal Year 2024 Federal Appropriations and assumptions regarding applicable rent caps. Following the review and approval of the Public Housing development proposal, the final RAD Contract Rents will continue to be based on Fiscal Year 2024 Federal Appropriations and assumptions, without regard to potential changes in appropriation levels between the date hereof and date of the RAD HAP contract.

Project Reference: [Proposed Project Name and Address]

Number of Bedrooms	Number of Contract Units	Base NARR Rent	Augmented Amount	Contract Rent
0				
1				
2				
3				
4				
5				

The above rent augmentation amount is subject to verification that the PHA has adequate reserves to support 12 months of rent augmentation at the time HUD approves the development proposal.

This rent schedule does not include utility allowances. Utility allowances will be added to the rent schedule and will increase the gross rent when the PHA provides HUD with data on the initial utility allowances. Prior to RAD conversion, the PHA must provide HUD updated utility allowances to be will be confirmed on issuance of the CHAP, and included in the HAP contract.

This rent schedule does not include any Operating Cost Adjustment Factors (OCAFs) for which the PHA may be eligible. OCAF adjustments will be confirmed upon issuance of the CHAP. The final RAD HAP Contract Rents will be adjusted to reflect OCAFs and are subject to applicable program rent caps.

Exhibit E – Sample RAD Conversion Conditional Approval

U.S. DEPARTMENT OF HOUSING AND URBAN DEVELOPMENT

WASHINGTON, DC 20410-5000

[Date]

[Executive Director Name] [Housing Authority Name] [Housing Authority Address] [Housing Authority City, State and Zip]

RAD Conversion Conditional Approval for Re:

[Proposed Project Name and Address]

Dear [Executive Director]:

OFFICE OF HOUSING

The Department has received your development proposal to create [number] new Public Housing units at the above referenced project (the "Project Units") pursuant to the requirements of 24 C.F.R. Part 905 Subpart F and your request for the subsequent conversion of such newly created Public Housing units under the Rental Assistance Demonstration (RAD).

As explained in the Notice of Anticipated RAD Rents dated ____ , conversion under RAD is only possible after the Project Units have been built and the Department confirms compliance with the requirements of 24 C.F.R. Part 905 Subpart F and activates the units as Public Housing in the PIH Information Center (PIC) system. At that time, conversion of Public Housing assistance under RAD is governed by the Consolidated and Further Continuing Appropriations Act, 2012, Pub. L. No. 112-55, approved November 18, 2011; the Consolidated and Further Continuing Appropriations Act of 2015 (P.L. 113-235), approved December 6, 2014; the 2017 Consolidated Appropriations Act (P.L. 115-31), approved May 5, 2017; the Consolidated Appropriations Act of 2018 (P.L. 115-141), approved March 23, 2018; section 8 of the United States Housing Act of 1937 (Act), 42 U.S.C. 1437 et seq.; and the Department of Housing and Urban Development Act, 42 U.S.C. 3531 et seq (collectively, the "RAD Statute"). Conversion under RAD is further governed by the requirements contained in the Rental Assistance Demonstration - Final Implementation, Revision 4 Notice H-2019-09 PIH-2019-23 (HA) (the "RAD Notice").

In conjunction with the approval by HUD's Office of Public Housing Investments (OPHI) of the development proposal under the requirements of 24 C.F.R. Part 905 Subpart F, HUD's Office of Recapitalization (Recap) has determined that, except as noted in this letter and the attachments hereto, the documents submitted to OPHI and Recap with respect to the Project Units satisfy the requirements of the Financing Plan under the RAD Notice and that your request meets RAD requirements. This letter serves as a conditional approval of your request to convert the Project Units under RAD.

In the event of a RAD conversion, the Project Units will receive rental assistance in the form of a 20-year [Project Based Rental Assistance/Project Based Voucher] Housing Assistance Payment (HAP) contract. Attached to this conditional approval as "Attachment A" is a draft of the RAD Conversion Commitment ("RCC"). This draft RCC includes the following exhibits:

- Exhibit A: Special conditions and additional provisions of the anticipated RCC;
- Exhibit B: Anticipated Sources and Uses;
- Exhibit C: Monthly HAP Contract Rents; and
- **Exhibit D:** Scope of Work in addition to the work identified in the approved Public Housing development proposal.

Final approval and authority to implement the conversion of the Project Units is subject to the following conditions:

- 1) The Project Units must be developed, fit for occupancy, and included within the Public Housing program pursuant to the requirements of 24 C.F.R. Part 905 Subpart F.
- 2) There must be no material change in the status of the Public Housing authority relative to the criteria set forth in Section 1.3.2 through Section 1.3.5 and in Section 1.3.7 of the RAD Notice.
- 3) All the conditions and requirements of the draft RCC apply to this conditional approval.
- 4) [If they do not have a Portfolio Award because they don't have an active CHAP and can't find a partner PHA to reserve authority for them, insert the following special condition: The RAD statute limits the number of units that may be converted under RAD, and conversion authority may be secured through a Portfolio Award by following the procedures outlined in the RAD Notice. The PHA does not currently have a Portfolio Award reservation. As such, the ability to convert the units discussed in this notification is dependent on the availability of adequate authority for conversion when the project has been issued a DOFA, the Public Housing units are activated in PIC, and the Department has confirmed compliance with all applicable requirements of 24 C.F.R. Part 905 Subpart F.]
- 5) [Insert here any additional conditions unique to this PHA which would normally be included in a CHAP for this PHA.]

As this notification is a conditional commitment by the Department, the Department reserves the right to revoke or amend this determination at any time prior to issuance of the CHAP and/or the RCC if the Department, in its sole judgment, determines that any of the following conditions are present:

- The PHA or any of the units proposed for development and conversion are not eligible for such activities;
- The proposed development and conversion strategy no longer meets the program and underwriting requirements of the RAD Notice;
- The PHA could not develop the housing as Public Housing, convert the housing under RAD, or operate the housing under either Public Housing or Section 8 due to ongoing litigation, an injunction or ruling issued by a court of competent jurisdiction;
- The PHA fails to comply with applicable requirements or deadlines;
- The PHA fails to cooperate with reasonable requests from the Department related to the Project Units;
- There is any violation of program rules, including fraud; or
- The terms of the development or conversion activities would be inconsistent with fair housing and civil rights laws or a fair housing or civil rights court order, settlement agreement, or voluntary compliance agreement.

When the Project Units are approaching or have achieved construction completion, the PHA must submit through the RAD Resource Desk a "Completion Update" comprised of 1) a certification that the completed project is consistent with the documents reviewed by OPHI and Recap prior to issuance of this conditional approval or disclosing any material changes from such documents and 2) such additional documents and certifications as may be necessary to implement a RAD conversion as described in the RAD Notice. Following Recap's review and approval of the Completion Update and OPHI's confirmation that the project is included within the Public Housing program pursuant to 24 C.F.R. Part 905 Subpart F, the Department will issue for the above-referenced project a Commitment to Enter into a Housing Assistance Payments Contract (CHAP) and an RCC in the form attached hereto as Attachment A, as amended consistent with the Completion Update.

Regardless of whether the RAD conversion closes, HUD shall not be responsible for any expenses or transaction costs incurred by you or at your direction in connection with the RAD-related aspects of the transaction.

This conditional approval shall be interpreted and implemented in accordance with all HUD statutory and regulatory requirements, the RAD Notice, and all other applicable RAD guidance.

Thank you for your commitment to affordable housing and your interest in the RAD program. If you have any questions regarding your proposed RAD conversion, please contact the Office of Recapitalization by accessing the RAD Resource Desk at www.radresource.net and selecting the option "Contact RAD."

Sincerely,

Thomas R. Davis
Director, Office of Recapitalization

Attachments: Attachment A: Draft RAD Conversion Commitment

Exhibit F – Mixed-Finance Development Proposal When RAD Conversion is Contemplated

MIXED-FINANCE DEVELOPMENT PROPOSAL When RAD Conversion is Contemplated

U.S. Department of Housing and Urban Development
Office of Public and Indian Housing

OMB Approval No. 2577-0275 (exp. 07/31/2026)

The public reporting burden for this collection of information is estimated to average 16 hours per response, including the time for reviewing instructions, searching existing data sources, gathering and maintaining the data needed, and completing and reviewing the collection of information. Send comments regarding this burden estimate or any other aspect of this collection of information, including suggestions to reduce this burden, to the Reports Management Officer, Paperwork Reduction Project, Office of Information Technology, U.S. Department of Housing and Urban Development, Washington, DC 20410-3600. This agency may not collect this information, and you are not required to complete this form, unless it displays a currently valid OMB control number.

This collection of information is required for developing a Mixed-Finance rental project pursuant to HUD regulations 24 CFR 905. The information will be used to provide HUD with sufficient information to enable a determination that the proposed housing project is demographically and financially feasible and that HUD statutory and regulatory requirements have been met. No assurances of confidentiality are provided for this information collection.

Public Housing Authorities (PHAs) must obtain HUD's approval before developing new public housing or undertaking the major modernization of an existing public housing development. Under 24 CFR 905.606, PHAs must submit this Development Proposal to HUD for all types of housing development that will utilize public housing funds, including capital or operating funds, so that HUD can assess the viability and financial feasibility of a proposed development and assure its compliance with public housing regulations. This Development Proposal must also be submitted for development of any public housing or non-public housing units funded through a Choice Neighborhoods grant. If a PHA does not submit a Development Proposal and secure HUD approval, the PHA may have to repay any public housing funds used in conjunction with the project.

The purpose of this document is to provide a template for the Development Proposal's preparation. Information may be typed directly into this form. This template may be used for all types of public housing development. However, it is required to be used for mixed-finance public housing development and for development funded through a Choice Neighborhoods grant. This document may also be used for projects including the refinancing of existing projects, Section 30 approvals, and other initiatives.

This document, along with its attachments, generally includes all information required to be included in a Development Proposal, though HUD reserves the right to request additional information, or to require less information, to carry out its review. In addition, for mixed-finance and Choice Neighborhoods projects, this document identifies additional documentation needed to enable HUD to complete a Subsidy Layering Analysis for the project, as required under section 102(d) of the HUD Reform Act of 1989.

For non-mixed-finance public housing development, the Development Proposal and all attachments must be submitted to the appropriate HUD Field Office.

For mixed-finance projects, Choice Neighborhoods projects, or other non-public housing projects, the Development Proposal and all attachments must be submitted to the Office of Public Housing Investments at HUD Headquarters. PHAs should work with their assigned HUD Project Manager to prepare the Development Proposal. Submission must be made well in advance of closing to allow adequate time for review and approval.

Section 1: Project Information

PHA:	
Project Name:	
	(Old Name, if applicable)
PIC Project Number (if applicable):	
PHA Contact Person:]
Phone Number:	
Email:	
MTW Agency? Yes No	
Choice Neighborhoods Grant Name:	
Choice Neighborhoods Grant Number:	
HOPE VI Grant Name:	
HOPE VI Grant Number:	
Project Type (check all that apply):	
□Choice Neighborhoods	
□Conventional Public Housing Development	
□HOPE VI	
□Faircloth to RAD transaction	
□Main Street	
□Mixed-Finance	
□Mixed-Finance (Operating Subsidy Only)	
□Refinancing	
□Section 30	
□Other: Please describe:	_

Section 2: Project Description*

*For mixed-finance projects, information in this Section 2 must also be included in Exhibit B of the project's Mixed-Finance Amendment to the ACC.

- Provide a project overview, including the following information:
 - o Development method (e.g. new construction, rehab, or acquisition)
 - For acquisition and/or rehab projects, a description of the building's age, current ownership, current use (e.g. multifamily, commercial, or institutional) and physical condition
 - Type of housing to be developed (e.g. elevator, walk-up, row house, and/or detached/semi-detached)
 - The number of units to be developed by bedroom-count and unit type (e.g. public housing, LIHTC, PBV or unrestricted) using HUD's Development Proposal Calculator (HUD Form 50156)
 - Non-dwelling space type & size (e.g. community center, maintenance shed)
 - o Phasing plan (if this project is part of a larger, multi-phase development)
- Overview of project participants
 - o Identification and description of the project's developer
 - o Brief discussion of procurement process for the developer (see 24 CFR 905.316)
 - Description of the PHA's role in the project
- Proposed residents to be served (e.g. families, elderly, and/or disabled)
 - Identification of any work requirement or work preference for public housing residents living in the development
- Proposed energy rating for units (e.g. energy star, LEED, another regional or national green building certification or local code)
- Description of unit-based internet connectivity
- Description of project plans to convert assistance through a RAD conversion
 - Selection of Program Platform: Project Based Vouchers (PBV) or Project Based Rental Assistance (PBRA) Housing Assistance Payments (HAP) contract
- Other pertinent information

Section 3: Site Information

Provide information on the development site, including the following:

- A physical description of the site
 - o Identify any known environmental issues
 - Describe any unusual features that might affect development
- Description of the neighborhood
- Description of the site's proximity to retail, education, social services, transportation, jobs and other amenities
- Site map
- Map of the surrounding neighborhood and city
- Other pertinent information, such as:
 - Any plans to enhance climate resiliency

Section 4: Key Development Partners and Participating Parties*

*For mixed-finance projects, Section 4 must also be included in Exhibit A to the project's Mixed-Finance Amendment to the ACC.

Provide the following information for each major partner in the Project:

ROLE	ENTITY NAME & CONTACT INFORMATION (person, phone number & email)	PERCENTAGE INTEREST IN THE PROJECT'S OWNER ENTITY (%)	RELATIONSHIP TO PHA (if any)
Developer			
Ownership Entity			
General Partner or Managing Member of the Owner			
Limited Partner or Investor/Limited Member of the Owner			
Special Limited Partner (if applicable)			
Public Housing Agency, Instrumentality or Affiliate			
Property Manager			
Construction Lender			
Permanent Lender(s)			
General Contractor			
Legal Counsel			

MIXED-FINANCE DEVELOPMENT PROPOSAL When RAD Conversion is Contemplated

U.S. Department of Housing and Urban Development Office of Public and Indian Housing

OMB Approval No. 2577-0275 (exp. 07/31/2026)

Architect		
Other		
Other		

For RAD, documents must demonstrate how the ownership will meet RAD's Ownership and Control requirements (See Section 1.4.A.11 of the RAD Notice). Provide the following information about the Development Team:

- Identification of all participants, including the PHA, the general contractor, the legal entity
 that will own the project, the proposed management agent, and all "principals" of those
 entities. The submission must disclose any identity of interest between any of the
 parties.
- For PBRA conversions, evidence that all principals have Previous Participation Certification in the Active Partners Performance System (APPS) (formerly the Form 2530) and have not been debarred, suspended, or subject to a Limited Denial of Participation.⁶

If a PHA instrumentality or affiliate is involved in the project, provide a description of the relationship between the PHA and the instrumentality/affiliate as it relates to the project (see 24 CFR 905.604(b)):

⁶ The APPS/2530 applies to all FHA transactions and transactions in which 20% of the units in the Covered Project will be covered under a PBRA contract (PBV transactions without FHA financing are exempt). The PHA and any entities wholly owned by the PHA are not subject to 2530/APPS. For LLCs and LPs, non-PHA members and partners, respectively, with 25% or more of the ownership interests are subject to approval provided that for LIHTC transactions, limited partners or investment members are exempt. For non-profit entities, 2530s are required for Board Officers but not Board Members. Management agents are subject to 2530 unless wholly-owned.

Section 5: Project Schedule*

*For mixed-finance projects, Section 5 must also be included in Exhibit D to the project's Mixed-Finance Amendment to the ACC.

Provide dates (mm/dd/yyyy) for each activity identified below. If a task has not yet been completed, please include a date in the "Anticipated Completion Date" column. If a task is complete, enter a date in the "Actual Completion Date" column.

ACTIVITY	ANTICIPATED COMPLETION DATE	ACTUAL COMPLETION DATE
Demolition Approval from HUD		
Disposition Approval from HUD		
LIHTC Award		
Environment Review Completed (HUD-7015.16 approved)		
HUD Site and Neighborhoods Standards Review Completed		
Relocation Completed		
Financial Closing		
Abatement/Demolition Start		
Abatement/Demolition Completed		
Construction Start		
Construction Completed		
Target Date of Full Availability (DOFA) for Public Housing Units LIHTC Placed-in-Service Date		
Lease Up Complete		
Submission of Final Cost Certification		
Other:		
Other:		

Section 6: Compliance with Multifamily Design and Accessibility Requirements

The project's design, including the lay-out of its units, must comply with accessibility requirements specified at 24 CFR 905.312 and 905.604(g) and any other requirements which apply to the specific project. This includes the Uniform Federal Accessibility Standards (UFAS) (through HUD regulations under Part 8) and the Fair Housing Act Design Manual (both the 1996 and 1998 revisions).

PHAs must submit the following architectural plans to HUD:

- Site, Grading and Landscape Plans
- Building Plans, using the scale 1/8" = 1'-0"

- Typical Cross Sections and Exterior Elevations, using the scale ¼" =1'-0"
- Unit Plans that show minimum furnishings, using the scale ¼" =1'-0"
- Technical Specifications, per Construction Specifications Institute (CSI) format

PHAs and their architects should ensure the following best practices are also reflected on the plans or provided separately:

- <u>Site Plans:</u> Show exterior private⁷ spaces adjacent to the unit, including play areas for children of different ages (2-5, 5-12, and teenagers). Play areas for small children should include adequate space for adult supervision and show the location of trees to shade walks. Parking areas and exterior lighting should also be shown.
- Building Plans: Show the location, type, and mix of accessible and visitable units.
- Exterior and Interior Elevations and Building Sections: Identify materials on walls and roof areas.
- <u>Unit Plans:</u> Show livability and furniture layouts reflecting the minimum furnishings needed in the living and dining rooms for the units' expected family sizes. Furnishings should accommodate residents and guests. The design of the bedrooms should show space for a queen or double bed for two residents, an 18"x 60" dresser, and two nightstands. Spaces within the dwelling unit must provide adequate floor area for furniture and circulation spaces. Accessible units should be able to accommodate wheelchair clearances in kitchens, bathrooms, bedrooms, and living/dining spaces. Provide an accessible route of 36" and a 60" diameter space in the bathroom and bedroom spaces (UFAS 4.3.3 Width. Fig. 3 and 4.34 Dwelling Units, chapter 15c). Townhouses should have a visitable half-bath on the first floor.
- <u>Energy efficiency/green design:</u> Identify the project's energy efficient and green design features.
- <u>High-rise structures:</u> Pursuant to 42 U.S.C. 1437d(a), a PHA proposing to develop a high-rise elevator structure that will house families with children must demonstrate to HUD that there is no practical alternative to developing a high-rise building.
- Provide as much storage space as possible: At a minimum, provide an amount of bulk storage commensurate with the size of the unit and the number and ages of its residents. Examples of bulk storage areas include coat closets in entry areas, linen closets, a utility closet, pantry spaces, and exterior storage on balconies and at grade at the rear of units.
- Technical Specifications: Include all applicable divisions, per CSI format.

Plans for mixed-finance projects will be reviewed by a HUD architect. Before submitting plans (including a half size set of construction drawings and specifications), the PHA should consult with the HUD Project Manager to determine where the plans should be sent and in what format.

form HUD-XXXXX (Exp. 07/31/2026)

⁷ Spaces that are considered private are typically located at the rear of townhouse or apartment units at the first floor or grade level. Balconies and decks are considered private spaces above the first floor. Semi-private spaces are typically located at grade or on the second floor and are accessed by stairs or ramps.

Section 7: Project Costs

Provide the following information regarding project costs and financing by filling out HUD's Development Proposal Calculator (HUD Form 50156):

A. Project Budget*

**For mixed-finance projects, the construction and permanent project budgets must be included in Exhibit F of the project's Mixed-Finance Amendment to the ACC.

- Provide a construction period project budget reflecting all sources and uses of funds used during project construction using the Construction Budget Tab of the Development Proposal Calculator.
- Provide a permanent project budget reflecting all sources and uses of funds following construction completion using the Permanent Budget Tab of the Development Proposal Calculator.
- Provide a construction draw schedule that shows the projected sources and uses of funds on a monthly basis throughout the construction period using the Draw Schedule Tab of the Development Proposal Calculator.

B. Compliance with Total Development Cost (TDC) and Housing Construction Cost (HCC) Limits

 Projects must comply with HUD TDC and HCC limits for the development of public housing units, pursuant to 24 CFR 905.314. Provide a calculation of TDC and HCC limits for the project using the TDC and HCC Tab of the Development Proposal Calculator. For projects in which Choice Neighborhoods are being used to build non-public housing units, the project's HUD TDC and HCC limits will be based on the number of units that will be subject to a HUD use restriction.

C. Pro Rata Test

- The proportion of public housing funds to total project funds may not exceed the
 proportion of public housing units to the total number of units. For example: if there are
 100 units and 40 are public housing, the amount of public housing funds committed to
 the project cannot exceed 40% of the total project budget.
- NOTE: the pro rata test applies only to those project costs shown in "Part A" of permanent project budget in the Development Proposal Calculator. "Part B" costs, which are generally costs incurred by the PHA, are not included.
- Provide the following information:

Туре	Number/Amount	Percent of Total
Public Housing Units/		
Replacement Housing Units		
Non-Public Housing Units		

U.S. Department of Housing and Urban Development Office of Public and Indian Housing

OMB Approval No. 2577-0275 (exp. 07/31/2026)

Total Housing Units	100%
Public Housing Funds	
Non-Public Housing Funds	
Total Funds	100%

D. Construction Cost Estimate

• Submit an independent construction cost estimate (with a cover letter and summary page showing costs broken down by major trades) or the actual construction contract which supports the permanent and construction budgets provided above.

E. Limitation on the Cost of New Construction

- Pursuant to 24 CFR 905.602(b)(2), a PHA may not construct new public housing unless the cost of construction is less than the cost of acquiring existing units (with or without rehab.)
- For projects involving new construction, provide the following:
 - 1) Documentation which shows the construction cost of the new project is less than the cost to acquire (and rehab as necessary) similar units in the same neighborhood that would serve the same purpose as the new housing; or,
 - 2) Documentation which shows there is insufficient housing to acquire in the neighborhood that would serve the same purpose as the new housing.

F. Predevelopment Costs

- Pursuant to 24 CFR 905.612(a)(2), use of public housing funds for predevelopment expenses related to mixed-finance projects must be approved by HUD prior to expenditure. PHAs should submit requests to HUD prior to expenditure of funds for predevelopment activities.
- The percentage of predevelopment costs borne by the PHA should be in compliance with HUD's "Cost Control and Safe Harbor Standards for Mixed-Finance Development (April 2003) (Safe Harbor Standards)." Provide the following Information:

Total Predevelopment Costs:	\$	
Amount paid by the PHA:	\$]	%
Amount paid by the Developer:	\$	%

Provide a justification if the Safe Harbor Standard was exceeded:

form HUD-XXXXX (Exp. 07/31/2026)

Section 8: Project Financing

A. Project Financing

 Please fill out the chart below with information for each source of construction and permanent financing (including public housing funds, other public funds, and private funds) included in the project's budgets:

Name of Provider	Amount	Use of Funds	Grant Type and Number (if HUD PH funds)	Type of financing (i.e. construction loan, permanent loan, equity, grant)	Financing Terms (including term and interest rate) and other relevant information

B. Federal Low Income Housing Tax Credits (LIHTC)

• For projects that include LIHTC, provide the following information:

Total Tax Credit Allocation	\$
Over 10 Years	
Total Equity Commitment	\$
Equity Per Dollar of Allocation (Equity divided by Allocation)	\$
Type of Tax Credits	9% or 4%

Pay in Schedule for Investor Equity		
Milestone	Projected Date (MM/DD/YYYY)	Amount
TOTAL AMOUNT OF EQUITY		\$

 Describe the proposed exit strategy for the Investor at the end of the 15-year LIHTC compliance period, including the PHA's anticipated role, the continued preservation of affordable units, and how any exit taxes will be paid.

C. Other Tax Credits

• For projects that include other types of tax credits (such as state LIHTC, federal and state historic preservation or new market tax credits), provide the following:

Type of Tax Credit	Amount of Equity

D. Existing Financing

Identify any existing financing on the project, such as funds provided through a Capital Fund Financing Program (CFFP) transaction or an Energy Performance Contract (EPC).

- Identify the amount of funding
- Describe how the debt will be addressed as part of the new project
- Provide evidence of approval

E. Reserve Accounts

For mixed-finance projects, Section 8 must also be included in Exhibit B to the project's Mixed-Finance Amendment to the ACC.

Public housing funds may be contributed towards reserve accounts, subject to the following limitations:

- Public housing funds may not be used to initially fund reserve accounts, with the
 exception of the establishment of an Initial Operating Subsidy Reserve for public housing
 units only.
- Public Housing Operating Subsidy and public housing tenant rents may be used to replenish reserve accounts <u>only if</u> they are replacing funds which have been disbursed for allowable public housing expenses.

- Public Housing Operating Subsidy and public housing tenant rents may be used to fund the Replacement Reserve, but only in an amount proportionate to the number of public housing units.
- No public housing funds can be used to fund an Exit Tax Reserve. This includes Public Housing Operating Subsidy and public housing tenant rents.
- Public housing funds in all reserve accounts must be tracked separately.
- Public housing funds in all reserve accounts must remain with the project if it is sold or transferred or they must be returned to the PHA.
- Reserve accounts must be described in detail in the Regulatory and Operating Agreement between the PHA and the Owner Entity.

riginosin settinosi tilo i risk and tilo e tilio.
Submit the following information for each Reserve Account included in the project:
Initial Operating Period/Lease-Up Reserve (public housing only):
Identify source of funds to establish reserve account
Identify source of funds to replenish reserve account
Briefly describe when funds may be drawn down
Identify which entity owns the reserve account
2) Operating Subsidy Reserve (public housing only): \$
Identify source of funds to establish reserve account
Identify source of funds to replenish reserve account
Briefly describe when funds may be drawn down
Identify which entity owns the reserve account
3) Operating Deficit Reserve: \$
What type of units does this cover (all, only PH, or only non-PH)?
Identify source of funds to establish the reserve account
Identify source of funds to replenish reserve account
Briefly describe when funds can be drawn down
Identify which entity owns the reserve account

4) R	eplacement Reserve: \$ per	r unit per year
	What type of units does this cover (all, only-PH, or only non-PH)?	
	Identify source of funds to establish reserve account	
	Identify source of funds to replenish reserve account	
	Briefly describe when funds can be drawn down	
	Identify which entity owns the reserve account	
(the 2	•	ssociated determination of the Initial Deposit to
(the 2 Repla Howe need year	20-year capital needs schedule and as acement Reserve, or IDRR, and the Acver, if the MFDP entails new constructed as long as the annual deposit to the (\$37.50 per unit per month).	
(the 2 Repla Howe need year	20-year capital needs schedule and as acement Reserve, or IDRR, and the Acver, if the MFDP entails new constructed as long as the annual deposit to the (\$37.50 per unit per month).	ssociated determination of the Initial Deposit to annual Deposit to Replacement Reserve, or ADRR ction or the use of 9% LIHTC, no financial model is
(the 2 Repla Howe need year	20-year capital needs schedule and as acement Reserve, or IDRR, and the Acver, if the MFDP entails new constructed as long as the annual deposit to the (\$37.50 per unit per month).	ssociated determination of the Initial Deposit to annual Deposit to Replacement Reserve, or ADRR ction or the use of 9% LIHTC, no financial model is
(the 2 Repla Howe need year	20-year capital needs schedule and as acement Reserve, or IDRR, and the Acever, if the MFDP entails new constructed as long as the annual deposit to the (\$37.50 per unit per month). Ther: What type of units does this cover	ssociated determination of the Initial Deposit to annual Deposit to Replacement Reserve, or ADRR ction or the use of 9% LIHTC, no financial model is
(the 2 Repla Howe need year	20-year capital needs schedule and as acement Reserve, or IDRR, and the Acever, if the MFDP entails new constructed as long as the annual deposit to the (\$37.50 per unit per month). ther: What type of units does this cover (all, only-PH or only non-PH)? Identify source of funds to establish	ssociated determination of the Initial Deposit to annual Deposit to Replacement Reserve, or ADRR ction or the use of 9% LIHTC, no financial model is
(the 2 Repla Howe need	20-year capital needs schedule and as acement Reserve, or IDRR, and the Acever, if the MFDP entails new constructed as long as the annual deposit to the (\$37.50 per unit per month). Ther: What type of units does this cover (all, only-PH or only non-PH)? Identify source of funds to establish reserve account Identify source of funds to replenish	ssociated determination of the Initial Deposit to annual Deposit to Replacement Reserve, or ADRR ction or the use of 9% LIHTC, no financial model is

Section 9: Project Fees

<u>HUD's Cost Control and Safe Harbor Standards</u> provide guidance for certain fees and costs related to development. Projects must comply with these Safe Harbor Standards or provide justification for non-compliance. Projects that include Project-Based Vouchers must also comply with HUD's <u>"Administrative Guidelines: Subsidy Layering Review for Project-Based Vouchers,"</u> a notice issued on February 28, 2020.

A. Calculation and Pay Out of Developer Fee

• The amount of the Developer Fee must be in accordance with the Safe Harbor Standards. Complete the Fees & Pro Rata Tab of the Development Proposal Calculator to accurately calculate the Developer Fee.

•	Total Amount of Developer Fee:	\$		% of project costs	
•	Amount of Fee Paid to Developer:	\$	=	% of project costs	
•	Amount of Fee Paid to PHA:	\$	= [% of project costs	
•	If the Developer Fee exceeds the Son the criteria in the Safe Harbor S		dards, provi	ide a justification, based	
	Justification:				
•	What is the pay-out schedule for the closing or 50% construction complemilestone.				
	Milestone		% of De	eveloper Fee Paid	
•	If the Developer Fee pay-out sched justification.	dule exceeds the	Safe Harbo	or Standards, provide a	
	Justification:				
•	If the PHA is providing a loan to the financial closing, provide a descrip payment of any part of the develop	tion and justificati			
	Description and Justification:				
•	Is the developer receiving any compensation separate from the Developer Fee, i.e., for activities including master planning, relocation and/or demolition? If so, identify below:				
	TASK	COMP	ENSATION		
				l	

B. Contractor Fees

 The fee paid to the construction contractor must be in accordance with the Safe Harbor Standards. Complete the form in Fees & Pro Rata Tab of the Development Proposal Calculator to accurately calculate the Contractor Fee.

Contractor Fee	Amount	% of Hard
		Construction Costs
Profit		
Overhead		
General Conditions +		
Performance Bond		
TOTAL		

•	If the total amount of the Contractor Fee exceeds the Safe Harbor Standards, provide a
	justification.

Justification:

 Provide a written explanation of how construction savings (if any) will be allocated among the development parties. NOTE: per the Safe Harbor Standards, developers can only receive an amount equal to an additional 1% of the developer fee.

Explanation:

C. Identity of Interest

•	If there is an identity of interest between the Developer and the contractor or builder, i.e.
	a financial relationship between the two parties, the Developer may award the
	construction contract to the related contractor or builder only if it has met one of the
	following requirements prior to HUD approval of the Development Proposal. Check the
	appropriate box and attach the required information:

24 CFR 905.604(i)(1): There has been a bidding procedure and the related
contractor's bid was the lowest bid received. Provide documentation on the bidding
process and bids received.

24 CFR 905.604(i)(2): There is an independent third-party cost estimate that
shows the related contractor's price to be at or below the cost estimate. Provide a copy
of the cost estimate and the related contractor's cost or construction contract.

D. Property Management Fees

•	The fee paid to the Property Manager must be in accordance with Safe Harbor
	Standards and must be described fully in the Management Agreement, which will be
	reviewed by HUD as part of its review of evidentiary materials.

•	Identify the Property Manager:	
---	--------------------------------	--

<u> </u>		1 00 Amount Outoutation	
ee I	Description	Fee Amount/Calculation	
•	Identify any additional fees paid to the Property Manager (such as an incentive management fee or lease-up fee). Indicate the amount or the fee and/or how the fee is calculated or earned.		
	Justification:		
•	If the Property Management Fee excee justification.	ds the Safe Harbor Standards, provide a	
•	Describe how the Property Management Description:	nt Fee will be calculated:	
•	Priva Priva De PHA Othe	Instrumentality/Affiliate Instrumentality/Af	

E. Fees or Income Paid to the PHA*

*For mixed-finance projects, information included in Paragraph D of Section 9 should also be included in Exhibit H of the project's Mixed-Finance Amendment to the ACC.

- Payments received by the PHA, such as developer fees or loan repayments, are generally referred to as program income. The PHA's use of program income is often restricted, depending upon the source of public housing funds contributed to the project.
- NOTE: Disposition proceeds that a PHA receives at closing are not program income and should not be listed below. Instead, these disposition proceeds must be used in accordance with the HUD Special Applications Center's approval letter and applicable notices and regulations.

• Identify any fees or income to be paid to the PHA or its instrumentality/affiliate and the proposed use of the funds:

Source of Income	Amount	Use
Developer Fee		
Loan Repayment (if fixed)		
Bridge Loan Interest		
Potential Loan Repayments		
from Cash Flow		
Other:		
Other:		
Other:		

Section 10: Operating Pro Forma

To allow HUD to review the financial feasibility of the project, provide the following:

A. Provide a 15-year operating pro forma, including assumptions, using the pro forma included in the Development Proposal Calculator (HUD Form 50156).

- Show all income and expenses, debt service, and distribution of cash flow (cash flow waterfall) on the pro forma.
- For the public housing units, show below how the amount of public housing operating subsidy shown on the pro forma was calculated. Identify the projected PEL, UEL, addons, tenant rents, pro-ration, etc. Include assumptions made. Discuss what information was used to inform your numbers and assumptions.
- For RAD, the revenue for the public housing units must be based on the RAD Notice of Anticipated RAD Rents.

Methodology Discussion:	
Wicking acing bioodocion.	

- Will all the Operating Subsidy received by the PHA from HUD be transferred to the Owner Entity? If not, describe how the amount transferred to the Owner Entity will be determined, e.g., a percent of the subsidy, the actual gap between income and expenses, a negotiated amount, etc.
- NOTE: This is not applicable for RAD conversions.

December	
Description:	

• NOTE: For mixed-finance projects, detailed information regarding payment of Operating Subsidy should be contained in the Regulatory and Operating Agreement and will be reviewed by HUD as part of its review of evidentiary documents.

B. Indicate, below, the waterfall or order of distribution of Net Operating Income, identifying all payments for debt service, fees, reserves, loans, and excess cash flow.

Distribution:	
Distribution.	

Section 11: Local Cooperation Agreement

Attach the following to the Development Proposal:

- A copy of the Cooperation Agreement with the local jurisdiction covering the public housing units; or,
- For mixed-finance projects only, if public housing units are to be subjected to local real estate taxes, provide documentation/certification from an authorized official of the local jurisdiction that the project is consistent with the jurisdiction's Comprehensive Plan.
- For RAD, where the PHA indicates continuation of a Payment In Lieu of Taxes (PILOT), provide a legal opinion based upon state and local law of continuation of PILOT post conversion to a Section 8 contract. If the PILOT will not be continued after conversion, the PHA must provide documentation of real estate tax estimates.

Section 12: Environmental Review Process and Documentation

This project is subject to the environmental regulations found at 24 CFR part 58 or, if approved by HUD, 24 CFR part 50. The PHA must comply with all environmental review requirements, as required, including 24 CFR 905.602(f), prior to approval of the Development Proposal.

•	Provide a brief narrative on the status of the environmental review process:
	Status:
•	Provide a brief narrative on the status of the "Section 106" (historic preservation) review process.
	Status:

For RAD, if the property is converting to PBRA, the PHA may either a) request a Part 50 review or b) have a Responsible Entity perform a review under Part 58 for the purposes of the MFDP and subsequently re-use the reports in a submission of a streamlined Part 50 Review under RAD.

Upon completion of the environmental review process, provide the following documentation:

- Evidence from the HUD Field Office that the project has been approved in HEROS (part 50)
- Form HUD-7015.15, Request for Release of Funds and Certification (part 58 only)
- Form HUD-7015.16, Authority to Use Grant Funds (part 58 only)

NOTE: HUD environmental approvals are only valid for five years. If a project is part of a multiphase housing development, the PHA must ensure that the project described in this development proposal is covered by a valid environmental review.

Section 13: Market Analysis

For projects that include the development of non-public housing units, provide the following, which should support the proposed development of non-public housing units:

• Attach the Executive Summary of the market analysis for the project.

For RAD, no market analysis is needed if all units in the project will be fully assisted under Section 8.

Section 14: Other Requirements

As applicable, provide the following information:

A. PHA Annual Plan/MTW Plan & Capital Fund Action Plan or MTW Plan: The project must be included in the PHA's Annual Plan or MTW Plan and the Capital Fund Program 5-Year Action Plan. Discuss the status of the plan approval processes.

NOTE: For RAD, the conversion must be included as a significant amendment to the Annual Plan/MTW Plan and approved by the HUD, unless included in the original Plan. A copy of the HUD approval letter must be submitted prior to closing. In addition, for Initial MTW PHAs, an approved RAD amendment to Attachment A of the MTW Agreement may also be required.

Status:	
---------	--

B. Faircloth Limits: Development of the project cannot result in an increase in the number of public housing units owned, assisted or operated by the PHA on October 1, 1999, as required by 24 CFR 905.602(b). Provide the following:

# public housing units Oct 1, 1999	
# public housing units (in PIC) today	
# net new public housing units created by project	
TOTAL public housing units after project completion	

C. Site and Neighborhood Standards: The project must be reviewed and approved by the HUD Field Office for compliance with Site and Neighborhood Standards, including those contained in 24 CFR 905.602(d), prior to approval of the Development Proposal. Provide a brief update on the status of this approval process. Please note that when a development is part of a multi-phase redevelopment, each phase must be reviewed by the HUD Field Office.

NOTE: Site and Neighborhood Standards do not apply to HOPE VI and Choice Neighborhoods projects. Projects must comply with provisions of the Grant Agreement.

Status:

D) Relocation: Relocation activities, if any, must meet the requirements of 24 CFR 905.308(b)(9) or as provided in a HOPE VI or Choice Neighborhoods Grant Agreement. Provide a brief status on relocation activities, including information on when residents were relocated and a description of the relocation counseling provided.
Status:
E) Resident Consultation: The PHA must consult with affected public housing residents prior to submission of the Development Proposal to solicit resident input into the development of the project, as required by 905.600(c)(2) or as provided in a HOPE VI or Choice Neighborhoods Grant Agreement. Provide a brief description of how residents were consulted.
Description:
F) Acquisition of New Units: If the project involves acquisition of units that are less than 2 years old, the project must not have been constructed with the intention of selling it to the PHA unless all applicable Federal requirements were met, as required by 24 CFR 905.600(b)(3). If applicable, provide a brief discussion of compliance with this provision.
Discussion:
G) Vouchers: If the project includes Project-Based Housing Choice Vouchers (PBVs), HUD's Office of Public Housing Investments will conduct a subsidy layering review, in accordance with HUD's "Administrative Guidelines: Subsidy Layering Review for Project-Based Vouchers," a notice issued on February 28, 2020. To facilitate this review, submit the PHA's PBV award letter and its rent reasonableness letter to its OPHI project manager.
Status:
H) Designated Housing: If the project includes Designated Housing, the PHA must include the project in its Designated Housing Plan, which must have been approved by HUD prior to approval of the Development Proposal. If applicable, provide a brief update on the status of the Designated Housing Plan's approval.
Status:
NOTE: This is not applicable in RAD conversions. Section 8 properties cannot be designated.
I) Demolition/Disposition: If the project includes demolition of existing public housing units and/or disposition (sale or lease) of public housing property, a separate approval must be received from the HUD Special Applications Center. If applicable, provide a brief status on the receipt of these approvals.
NOTE: Choice Neighborhoods projects follow program specific guidance related to demolition approval.
Status:

<u>Section 15: Submission and Approval of Draft Evidentiary Documents for Mixed-Finance Projects</u>

For mixed-finance projects and Choice Neighborhoods projects only, the following documents must be submitted in draft form to HUD for review and approval prior to HUD approval of the Development Proposal and prior to execution of the evidentiary documents, unless otherwise approved by HUD.

NOTE: Submission of these documents may be made separately after submission of the other elements of the Development Proposal.

A. Mixed-Finance Amendment to the ACC (HUD Model Document)

NOTE: For Choice Neighborhoods projects, this document is only required for projects that include development of public housing units.

B. HUD Declaration of Restrictive Covenants and Partial Release of the existing Declaration of Trust, if applicable (HUD Model Documents).

NOTE: Choice Neighborhoods uses a program specific DORC which can be found on the Choice Neighborhoods website.

- C. Regulatory and Operating Agreement between the PHA and the owner entity NOTE: For Choice Neighborhoods projects, this document is only required for projects that include development of public housing units.
- D. Ground Lease and Memorandum of Ground Lease between the PHA and the owner entity
- E. Legal Opinion from PHA counsel (HUD Model Document)
- F. Updated Development Proposal and Development Proposal Calculator, reflecting any changes in the project since the original submission
- G. HUD Certifications and Assurances (form HUD-50161)

NOTE: Choice Neighborhoods projects must submit the model Choice Neighborhoods Certifications and Assurances.

- H. Title Policy (pro forma submitted prior to closing and final policy submitted after closing showing HUD Declaration of Restrictive Covenant recorded in the order approved by HUD (reviewed by the HUD Field Office)
- I. ALTA Survey (reviewed by the HUD Field Office)
- J. Management Plan, Management Agreement, and sample Tenant Lease (reviewed by the HUD Field Office)

NOTE: For Choice Neighborhoods projects, this document is only required for projects that include development of public housing units.

K. Other documents as may be required by HUD

Upon completion of HUD's review of the Development Proposal and the draft evidentiary documents listed above, HUD will issue a letter to the PHA which will approve the Development Proposal and the draft evidentiary documents and authorize the PHA to proceed with financial closing. However, no public housing funds may be expended by the PHA until the final, executed evidentiary documents have been submitted to and approved by HUD.

Section 16: Submission and Approval of Final Evidentiary Documents for Mixed-Finance Projects

For mixed-finance projects, after financial closing the PHA must submit the following information to HUD for approval:

A. Copies of all executed and recorded evidentiary documents previously submitted and approved by HUD in draft form. These documents may be submitted electronically or via zip drive. Each document should be transmitted as a discrete file, and all documents must be indexed to allow for uncomplicated retrieval.

- B. HUD opinion of counsel (HUD Model Document)
- C. Certification from PHA counsel attesting that no significant changes have been made to the evidentiary documents previously submitted to and approved by HUD in draft form, or if changes have been made, a list of all changes
- D. The final title insurance policy that reflects the recordation of all liens, mortgages, and encumbrances against the property in the order approved by HUD.

HUD will issue a final letter to the PHA which approves the executed evidentiary documents and authorizes expenditure of the public housing funds committed to the project.

Section 17: Cost Certification

Within one year of project completion, the PHA must submit to the Field Office the Actual Development Cost Certificate (Form HUD-52427) or Development Cost Budget/Cost Statement (HUD -52484) or another form or format as specified by the Field Office.

Section 18: Attachments & Additional Submissions to the Development Proposal

Attachment 1: Site Map

Attachment 2: Neighborhood/City Map Attachment 3: Architectural Plans

Attachment 4: Construction Draw Schedule

Attachment 5: Independent Construction Cost Estimate

Attachment 6: Documentation on Limitation on Cost of New Construction

Attachment 7: Documentation on Identify of Interest (if applicable)

Attachment 8: Cooperation Agreement or Documentation of Consistency with

Comprehensive Plan

Attachment 9: Environmental Compliance Documentation

Attachment 10: Market Analysis Executive Summary

Attachment 11: Draft Evidentiary Documents (may be submitted after other elements of the Development Proposal, but prior to HUD approval)

Attachment 12: Final Evidentiary Documents (submitted after financial closing)